EC3SM-4.194304M



EC3SM

Series ______ 4.0mm Epoxy Base SMD Crystal

Frequency Tolerance/Stability ———

±50ppm at 25°C, ±100ppm over 0°C to +70°C

Mode of Operation -AT-Cut Fundamental

ELECTRICAL SPECIFICATIONS

Nominal Frequency	4.194304MHz	
Frequency Tolerance/Stability	±50ppm at 25°C, ±100ppm over 0°C to +70°C	
Aging at 25°C	±5ppm/year Maximum	
Load Capacitance	18pF Parallel Resonant	
Shunt Capacitance (C0)	7pF Maximum	
Equivalent Series Resistance	200 Ohms Maximum	
Mode of Operation	AT-Cut Fundamental	
Drive Level	1mWatts Maximum	
Storage Temperature Range	-40°C to +85°C	
Insulation Resistance	500 Megaohms Minimum at 100Vdc	

-4.194304M

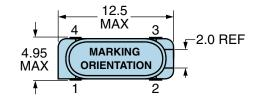
Load Capacitance

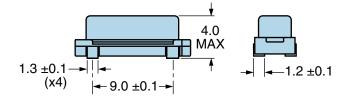
18pF Parallel Resonant

4.194304MHz

ENVIRONMENTAL & MECHANICAL SPECIFICATIONS		
Fine Leak Test	MIL-STD-883, Method 1014 Condition A	
Gross Leak Test	MIL-STD-883, Method 1014 Condition C	
Mechanical Shock	MIL-STD-202, Method 213 Condition C	
Resistance to Soldering Heat	MIL-STD-202, Method 210	
Resistance to Solvents	MIL-STD-202, Method 215	
Solderability	MIL-STD-883, Method 2003	
Temperature Cycling	MIL-STD-883, Method 1010	
Vibration	MIL-STD-883, Method 2007 Condition A	

MECHANICAL DIMENSIONS (all dimensions in millimeters)





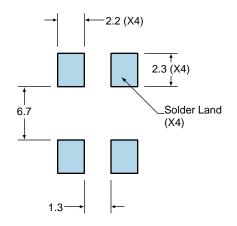
PIN	CONNECTION
1	Crystal
2	Connected to Pin 3
3	Connected to Pin 2
4	Crystal
LINE	MARKING
1	E4.1943 <i>E=Ecliptek Designator</i>

EC3SM-4.194304M



Suggested Solder Pad Layout

All Dimensions in Millimeters



All Tolerances are ±0.1

EC3SM-4.194304M



Recommended Solder Reflow Methods



Low Temperature Infrared/Convection 225°C

T _s MAX to T _L (Ramp-up Rate)	5°C/second Maximum
Preheat	
- Temperature Minimum (T _s MIN)	N/A
- Temperature Typical (T _s TYP)	150°C
- Temperature Maximum (T _s MAX)	N/A
- Time (t _s MIN)	30 - 60 Seconds
Ramp-up Rate (T⊾ to T _P)	5°C/second Maximum
Time Maintained Above:	
- Temperature (T∟)	150°C
- Time (t∟)	200 Seconds Maximum
Peak Temperature (T _P)	225°C Maximum
Target Peak Temperature (T _P Target)	225°C Maximum 2 Times
Time within 5°C of actual peak (t _p)	80 seconds Maximum 2 Times
Ramp-down Rate	5°C/second Maximum
Time 25°C to Peak Temperature (t)	N/A
Moisture Sensitivity Level	Level 1

Low Temperature Manual Soldering

185°C Maximum for 10 seconds Maximum, 2 times Maximum.

High Temperature Manual Soldering

260°C Maximum for 5 seconds Maximum, 2 times Maximum.